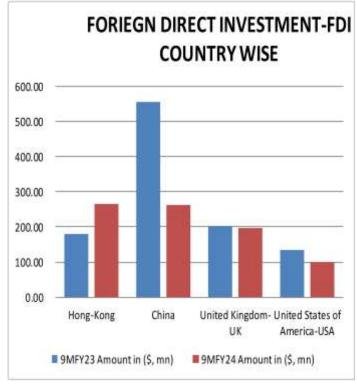


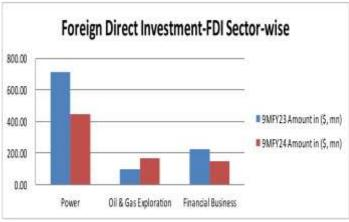
KEY PAKISTAN STATS & ECONOMIC INDICATORS Period - Unit - Figure Foreign Exchange-FX-Reserves FX-Reserves-WoW 12-401-24 USD bn 13.373 FE-25 Import Financing 1.46 Feb. 2024 USD bn SBP Forward/Swap Position Feb, 2024 USD bn [3,40] (21.46) Net International Reserves-NR (EST) 12-Apr-24 USD be Kerb USD/PKR-Buying/Selling Avg. Rate 24-401-24 Ri 279.00 Det, 2023 98.85 Real Effective Exchange Rate-REER Rs Net Roshan Digital Account-RDA Sep 20 to 8MFY24 USD bn 1.25 Consumer Price Index-CPI Sensitive Price Index-SPI-WoW 13-401-24 bps 323.71 General Head Line CPI-YoY Mar, 2024 20.70 Core CPI-Non Food Non Energy-NENE-Mar, 2024 20.00 Care CPHNon Food Non Energy-NFNE-12.80 Mar, 2024 Urban-YoY Care CPI-20% Weighted Trimmed-Rural-Mar, 2024 18.40 Core C91-20% Weighted Trimmed-Urban 14.80 Mar, 2024 General Head Line CPI-Rural-YeV Mar. 2024 K 19.00 General Head Line CR-Urban-YoY Mar, 2024 5 21.90 General Head Line CPI-MoM 1.70 Mar, 2024 × PAK CPI-YoY munus US CPI-YoY 17.50 20.70-3.20 Broad Money Supply-M2 Growth: M2 Growth-YoY 10d 23 To 5 Apr 24 % 5.92 1 Jul 23 To 5 Apr 24 Rs tm 4.08 Net Govt. Sector Borrowing GOVT. Borrowing for budgetary support 1 Jul 23 To 5 Apr 24 Rs tm 4.49 from SBP Private Sector Credit-PSC 1 Jul 23 To 5 Apr 24 Rs bn 88.56 Govt. Foreign Commercial Banks 8MFY24 USD bn 0.00 Policy Rate-PR FY-24 YTD 22.00 21.00-23.00 SBP O/N REPO & Reserve REPO Rate Floor & Ceiling SBP PR minus USD FED Fund Rate 22,00-5.50 16.50 1-Year KOBOR minus 1-Year LIBOR 20.59-5.91 % 14,68 FX-Economic Data Foreign Direct livestmest-FDI SMEA-14 USD bn 1.10 Home Remittance 9MFY-24 USD bn 21,035 Trade Bal-S/(D) 9MFY-24 USD bn 17.41 CAB-S/(D) 9MFY-24 USD mn Special Convertible Rupee Account-SCRA SCRA-Cumulative inflow/(outflow) July 23 to date USD mn 209.23 SCRA-MT8+PIB inflow/Joutflow) July 23 to date USD bn 124.08 Govt., Circular Debt & External Liabilities 43.20 Gavt. Domestic Debt & Liabilities As at 31-12-2023 Rs tm 131.159 External Debt As at 31-12-2023 USD bn Central Govt. Debt (Domestic + External) As at 31-12-2023 Rs tm

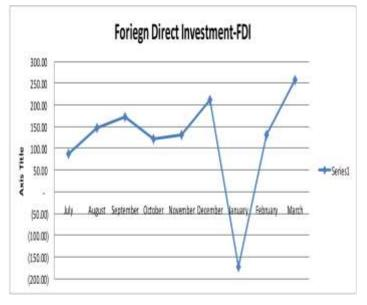
24th APRIL 2024 **DAILY MARKET REVIEW**

ECONOMIC DATA

√ Foreign Direct Investment-FDI for 9MFY24







Interbank READY Rates- 24-Apr-24 PKR-Rs						
Open	278.40			Last Day Close		
Close	278.40		2	278.38		
DAILY USD/PKR SWAP YIELDS-%						
PERIOD	SWAP	SWAP Chan			Swap mplied KR Yield	
1-Week	0.825	0	.0219	1	20.61%	
2-Week	1.525	0.9160		19.53%		
1-Month	3.000	0	.0266	1	18.12%	
2-Month	6.000	0.0686		1	18.41%	
3-Month	8.500	(0.0831)			17.83%	
4-Month	10.250	(0.2792		-	16.74%	
5-Month	12,350	(0.2210)		3	16.70%	
6-Month	14.875	(0.0109)			16.39%	
9-Month	19.500	0.4307		1	15.64%	
1-Year	24,000	(0.2743)		1	14.53%	
MONEY Market- MM Over-Night- 24-Apr-24 O/N Rates-%						
Open	22.75			Last Day Close-LDC		
Low	22.50		-8	22.75		
Close	22.90					
KIBOR AND PKRV RATES (%)			23	23-Apr-24		
Tenor	KIBOR-%		PKR	PKRV Rates-%		
1-M	21.72			21.74		
3-M	21.54			21.49		
6-M	21.30			21.17		
12-M	20.63			20.28		
Pakistan Investment Bonds-PIB's						
Period	17-Apr-24 Cut Off Yields-%		Bid-	3.5	pr-24 Ask-%	
3-Yrs	16.6500		16.6	0	16.55	
5-Yrs	15.4800		15.5	0	15.30	
10-Yrs	14.3500		14.4	0	14.00	
15-yrs*	29		+-	14.09		
20-yrs*	-			14.00		
Ma	rket Trea					
Tenor	18-Apr	Off	Bid-		pr-24 Ask-%	
3-M	Yields 21.66	-	21.5	0	21.30	
6-M	21.3874		200	21.10 20.90		
12-M	20.89	20.8989		5	20.05	
Note: * The secondary yields for 15 & 20- yrs Bonds are not available, so instead of leaving it blank, we inputed PKRV Rates.						